# **Output Overvoltage Protection**

#### Description

- Provides accurate output overvoltage detection by removing the transient spike of the bias winding signal caused from the parasitic capacitance of the bias winding.
- In addition, the bias winding is used to supply power to the power converter controller through the bypass pin.

### Benefits

- Protects the load from excess output voltage resulting from feedback faults.
- Provides tighter tolerance for maximum allowable output voltage.
- Could be used with: TinySwitch

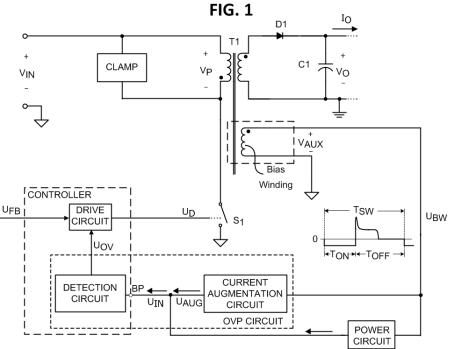
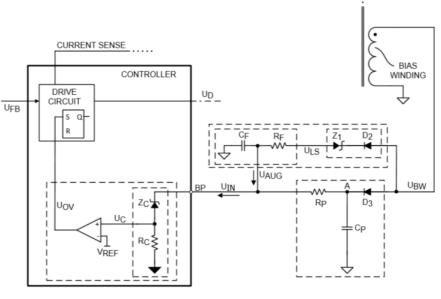


Figure 1. Flyback converter including an accurate output overvoltage detection circuit.



## **Output Overvoltage Protection**



#### FIG. 2

Figure 2. Current augmentation circuit removes the transient spike of the bias winding voltage and generates an augmentation signal  $(U_{AUG})$ .

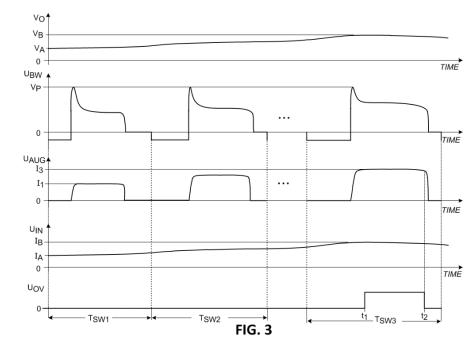


Figure 3. Timing diagram illustrating the augmentation signal ( $U_{AUG}$ ) is a constant portion signal shown as the flat portions of currents  $I_1$  and  $I_3$  derived from a bias winding signal ( $U_{BW}$ ) to detect an output overvoltage detection.

World Headquarters 5245 Hellyer Avenue, San Jose, CA 95138, USA, Main: +1-408-414-9200 Customer Service Phone: +1-408-414-9665, Fax: +1-408-414-9765, Email: <u>info@power.com</u> On the Web www.power.com

US 10,193,454 Rev: 1 ; FEB 2020 ; PI.0360

2